

**OUTDOOR** LG LED SIGNAGE

# **GSCC Essential Series**



Fast Assembly



90° Corner Design Available



IP Rated Weatherproof Design

Easy Maintenance



Customizable Screen Ratio



Front or Rear Serviceability



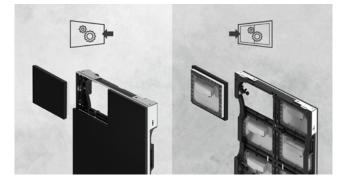
#### Customizable Screen Ratio

Cabinets of the GSCC series can be assembled to configure any screen size including the 16:9, 8:9 and 4:3 screen ratio. This enables customers to apply LED Screens according to installation sites.



#### Fast Assembly and Easy Maintenance

The fast lock helps LED modules be simply set up or dismantled. Separate power and control unit design also facilitates easy maintenance.



#### Front or Rear Serviceability

The product offers either front access or rear access, allowing customers to choose installation options according to their environment and minimizes limitations in installation and maintenance.



#### 90° Corner Design Available

If you add a 90° corner option, the GSCC series can deliver flawless content even when installed on the corners.



#### IP Rated Weatherproof Design

The front and back of the cabinet are IP65 certified, allowing stable operation unaffected by weather and harmful outdoor environments.

### **PRODUCT INFORMATION**

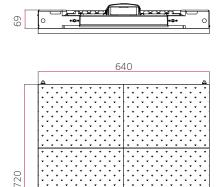


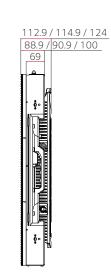


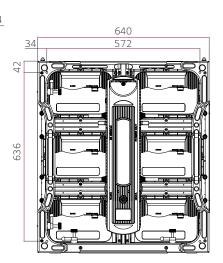
GSCC Series	
Pixel Pitch	6.66 / 8.00 / 16.00 mm
Brightness	5,000 / 8,000 (P16) nit
Cabinet Weight	17.0 / 18.5 (P16) kg
Serviceability	Front or Rear (One Option Only)
IP Rating	IP65

## DIMENSION

(unit: mm)









Download
Image: Comparison of the second secon

•~•

0

~

LG may make changes to specifications and product descriptions without notice. Copyright © 2020 LG Electronics Inc. All rights reserved. "LG Life's Good" is a registered trademark of LG Corp. The names of products and brands mentioned here may be the trademarks of their respective owners.



Business Solutions